


### Shanklea Primary School

Nursery September 2023

A P





# **Information Pack**


- Starting date,
- Admissions form if new to Shanklea
- Curriculum Leaflets online
- Holiday List online
- Uniform flyer online/cloud 9
- Cool Milk Leaflet online

• OOSC Leaflet - information online Safeguarding Leaflet - online



### Stages of Early Years Education

EYFS	Shanklea Monkeys	Age 0-3	Foundation Stage
	Shanklea squirrels	Age 2/3	Assessments
	Nursery	Age 3/4	
	Reception	Age 4/5	



### Meet the Staff

Mrs Laughton EYFS Lead/Reception Teacher



Mrs Fenwick



#### Mrs Spencer



Miss Perry





Mrs Jackson





# Signal Stage

#### 3 Prime Areas of learning

Communication and Language	<ul> <li>Listening, attention &amp; Understanding</li> <li>Speaking</li> </ul>		
Physical Development	<ul> <li>Gross Motor Skills</li> <li>Fine Motor Skills</li> </ul>		
Personal, social and Emotional development	<ul> <li>Self regulation</li> <li>Managing self</li> <li>Building relationships</li> </ul>		
Providers must also support children in the 4 specific areas throughout which the three prime areas are strengthened and applied these are			
Literacy	<ul> <li>Comprehension</li> <li>Word reading</li> <li>Writing</li> </ul>		
Mathematics	<ul><li>Number</li><li>Numerical Patterns</li></ul>		
Understanding the Worlds	<ul> <li>Past and Present</li> <li>People cultures and communities</li> <li>The Natural world</li> </ul>		
Expressive Arts and Design	- Creating with materials		

- Being Imaginative and expressive




- 15 hours
- 30 hours September
- Breakfast club
- After School club



### What does a typical day look like in Nursery

- Entry 9:00
- Home 12:00 / 3:00





### Parent Partnership

We need best available evidence on how your children learn, their skills, knowledge and attitudes so;

- There will be on going observations on entry to the Nursery unit.
- .
- Dojo
- 'Share a story'

parent workshops/activity afternoons.

Tapestry

Parents Evening

# Important information


- Uniform Burgundy SPS jumper, polo shirt and Black joggers/leggings, school skirt, Velcro shoes
- School book bag
- PE Just suitable footwear in a bag to leave in school.
- Change of Clothes
- Wellies
- Water bottle
- Lunchtimes
- Afternoon snack
- Milk






### SPS <u>Provision for children with</u> <u>Special Educational Needs</u>

- Links with support agencies
- Links with health visitor
- Speech and Language support
- Behaviour support
- Communication support
- Hearing and visual impairment
- Link member of staff -Mrs Laughton





- Safeguarding of children password
- Security
- Information about your child
- Contacting parents telephone numbers





- Please speak to someone without delay
- Ask to speak to your child's key worker
- Come to the office and arrange a meeting with Mrs Laughton EYFS Leader or Mrs Ritson the head teacher

